

#### Disclaimer



By attending the meeting where this presentation is made, or by reading the presentation slides, you agree to be bound by the following limitations:

The information in this document has been prepared by Digi Communications N.V., (the "Company" or "DIGI") and solely for use during the presentation.

This presentation has been made to you solely for your information and background, the information contained herein may be incomplete or condensed and such information is subject to update, completion, revision and amendment and may change materially. No person is under any obligation to update or keep current the information contained in the presentation and these materials, and any opinions expressed in relation thereto, are subject to change without notice.

The industry, market and competitive position data contained in this presentation come from third party industry publications, studies and surveys believed to be reliable. However, there is no guarantee of the accuracy or completeness of such data.

This presentation does not purport to be comprehensive or to contain all of the information that an investor may require for a full analysis of the matters referred to herein. No representation or warranty (whether express or implied) is given in respect of any information in this presentation or that this presentation is suitable for the recipient's purposes. Any recipient hereof should seek its own legal, accounting and other relevant professional advice. Any liability, including in respect of direct, indirect or consequential loss or damage, of the Company (or any of its affiliates or controlling persons) relating to the information contained within this presentation is expressly excluded.

This presentation includes statements, estimates, opinions and projections with respect to anticipated future performance of the Company. Such forward-looking statements reflect current expectations based on the current business plan and various other assumptions and involve significant risks and uncertainties and should not be read as guarantees of future performance or results and will not necessarily be accurate indications of whether or not such results will be achieved. Such forward-looking statements only speak as at the date of this presentation and the Company is not under any obligation to update or revise such forward-looking statements to reflect new events or circumstances.

This presentation contains references to certain non-IFRS financial measures and operating measures. These supplemental measures should not be viewed in isolation or as alternatives to measures of the Company's financial condition, results of operations or cash flows as presented in accordance with IFRS in its consolidated financial statements. The non-IFRS financial and operating measures used by the Company may differ from, and not be comparable to, similarly titled measures used by other companies.

The delivery of this presentation does not imply that the information herein is correct as at any time subsequent to the date hereof and the Company has no obligation whatsoever to update any of the information or the conclusions contained herein or to correct any inaccuracies which may become apparent subsequent to the date hereof.

This presentation does not constitute or form part of, and should not be construed as, an offer to sell or issue, or the solicitation of an offer to purchase, subscribe to or acquire, securities, or an inducement to enter into investment activity in the United States or in any other jurisdiction in which such offer, solicitation, inducement or sale would be unlawful. No part of this presentation, nor the fact of its distribution, should form the basis of, or be relied on in connection with, any contract or commitment or investment decision whatsoever.

This disclaimer and the requirement for strict confidentiality shall apply without prejudice to any other confidentiality obligations to which you are subject.

### 2023 Preliminary Results overview













### Romania RGU +9%

Mobile: 5.8m RGU (+18% YoY) Pay TV: 5.7m RGU (+5% YoY) Broadband: 4.6m RGU (+9% YoY)



#### Spain RGU



Mobile: 4.6m RGU (+23% YoY)

Broadband: 1.4m RGU (+63% YoY)

Fixed telephony: 445k RGU (+60% YoY)

## Successful strategy execution in 2023







# Sustained RGU growth across core markets

- Sustained market share growth in Romania and Spain.
- Strong momentum in the mobile growth: Romania RGU's +18% and Spain RGU's +23%.
- Outstanding growth in Spanish Broadband RGU's +63%

# Continued network expansion

- Romania: expanding the mobile network and rolling out equipment to service the new frequencies.
- **Spain**: continued development of fixed infrastructure.
- **Portugal**: mobile and fixed infrastructures development.

# Preparations for launch in Portugal, progress in Belgium

- On-track with preparation for the launch of commercial services in 2024 in **Portugal**.
- Wholesale agreement for national roaming in Belgium with Proximus.

### Subsequent events

#### Spain: spectrum acquisition, national roaming agreement potential



- On February, 20th, 2024 The European Commission has approved, under the EU Merger Regulation, the proposed creation of a joint venture by Orange and MásMóvil. The approval is conditional upon full compliance with a commitments package, offered by Orange and MásMóvil.
- As part of its proposed package of commitments, the joint-venture has agreed to divest to Digi Spain as remedy taker 60MHz of spectrum assets and to enter into an optional national roaming agreement at market conditions, which Digi Spain can decide to use or not. The package is pending approval from the Spanish Authorities.

### 2023 Market highlights

'm€ December 31, 2023	Romania	Spain	Italy and Group operations <sup>2</sup>	Total <sup>4</sup>
Revenues <sup>3</sup> Other income	€1,022.5 €16.2	€642.4 -	€29.1 -	€1,690.4 €16.2
Adjusted EBITDA <sup>1</sup> excluding IFRS 16	€399.6	€115.6	€(5.9)	€509.3
RGUs ('000)	# 16,963	# 6,481	# 420	# 23,864

Source: Company data

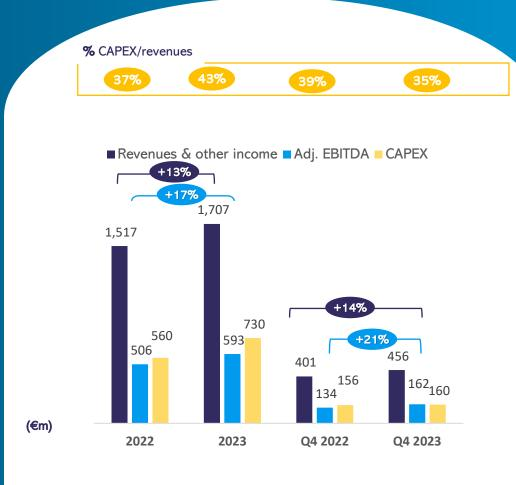
<sup>&</sup>lt;sup>1</sup>Adjusted EBITDA excluding IFRS 16 is computed as Adjusted EBITDA decreased by the rental expense recognized in line with IFRS as in effect at 31 December 2018.

<sup>&</sup>lt;sup>2</sup>In this Report, unless otherwise stated, as part of our "Other" segment we only present the results of our Italian operations, for revenue, and the results of our Italian, Dutch and Portuguese operations for operating expenses.

<sup>&</sup>lt;sup>3</sup> Revenues per country include intersegment revenues in total amount of €3.7 million for 2024.

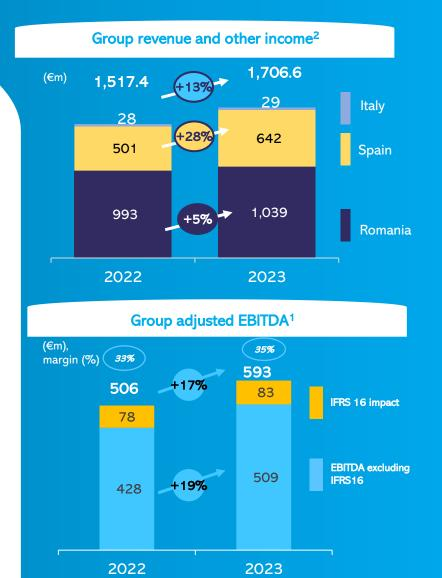
<sup>&</sup>lt;sup>4</sup> Total Group revenues excluding intersegment revenues.

#### 2023 Financial highlights





<sup>&</sup>lt;sup>1</sup>Adjusted EBITDA is defined as EBITDA adjusted for the effect of extraordinary or one-off/non-recurring items.



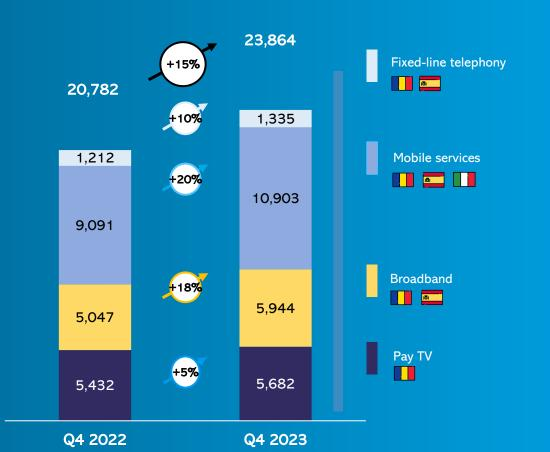
- Revenues and other income up 13% based on strong customer growth in Spain and Romania
- Sales in Spain grew by 28% while Romania grew by 5%
- EBITDA excluding IFRS 16 increased by 19% YoY amid certain inflationary pressures and cost associated to expansion to new territories (Adjusted EBITDA increased by 17%).
- Higher CAPEX in 2023 as a result of a accelerated payments for mobile infrastructure amounting to EUR 110 million.

<sup>&</sup>lt;sup>2</sup> Revenues per country include intersegment revenues in total amount of €3.7 million for 2023.

### Q4 2023 RGU growth

RGUs ('000) per business line

RGUs ('000) per market





### Portability figures 2023

#### Romania

+866.855 mobile portability Jan-Dec 2023

+24.276 fixed telephony portability Jan-Dec 2023



#### **Spain**

+955.914 mobile portability Jan-Dec 2023; Net portability gain 603.885

+181.784 fixed portability Jan-Dec 2023; Net portability gain 168.151



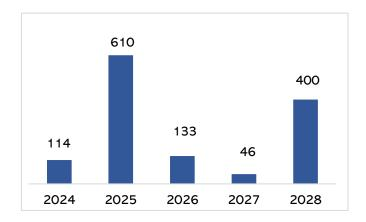
### 2023 Financial profile

#### Financial liabilities as of December 31, 2023<sup>1</sup>

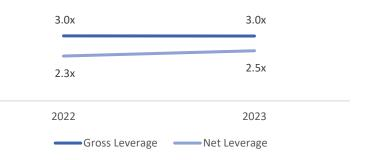
Facility	Amount (Mil €)
Senior Secured Notes	850.0
2021 Senior Facility (term loan & revolver)	341.9
Export Credit Arrangements	110.4
Financial leases	43.8
Other long-term debt	71.6
Other short-term debt	82.3
Total gross debt	1,500.1
Cash on BS	226.3
Total net debt	1,273.8

<sup>&</sup>lt;sup>1</sup> Indebtedness as per Notes requirements. As per the Notes Covenants, debt is presented under IFRS available at the signing date, therefore excludes IFRS 16 implications.

#### Maturity profile long-term loans & notes (mil €)



#### Leverage<sup>2</sup>



<sup>&</sup>lt;sup>2</sup> The Net Leverage and Gross Leverage are computed using EBITDA as per the Notes Covenants, under IFRS excluding IFRS 16 implications. Covenant's computation for the Net Leverage from the Senior Secured Notes uses EBITDA adjusted as per Indenture requirements, which is different from the Adjusted EBITDA in this presentation.

### 2024 Prospects

Consolidation

Sustained growth

New markets launch









In Romania, there is a continual emphasis on expanding mobile customer base and strengthening the position as the leading provider of fixed services, capitalizing on the advanced fiber infrastructure.

The strategic acquisition of spectrum licenses and a potential future national roaming agreement with Orange allows Digi to significantly enhance its network capabilities and competitiveness in Spain, further supported by the ongoing expansion of its advanced fiber network.

5G launch in February 2024 boosts Digi Spain's offerings with high-speed, affordable connectivity.

Digi's strategic entry into Portugal and Belgium with planned commercial service launches in 2024 represents a significant move to tap into new markets, aiming to establish a strong foothold and diversify its geographic and service portfolio.





#### Contact



**Investor Relations Department** 

investor.relations@digi-communications.ro www.digi-communications.ro